

International Advanced Research Journal in Science, Engineering and Technology 2nd International Conference on Advances in Mechanical Engineering(ICAME-2016) Amrutvahini College of Engineering, Sangamner

Vol. 3, Special Issue 1, March 2016

A Comparative Study on Friction and Wear Behavior of PTFE Composites

Mr. P.D. Pansare¹, Prof. D. S. Bajaj²

PG student, Department of Mechanical Engineering, Amrutvahini College of Engineering, Sangamner, India¹

Associcate Professor, Department of Mechanical Engineering, Amrutvahini College of Engineering, Sangamner, India²

Abstract: Polytetrafluroethylene (PTFE) is an important engineering material. When rubbed or slide against a hard surface, PTFE exhibits a low coefficient of friction but a high rate of wear. So to enhance the wear rate of PTFE, different fillers are added. In this study, the effect of load and sliding velocity on friction and wear of materials made of PTFE and PTFE composites with filler materials such as 25% carbon, 40% bronze, 15% glass fiber, 15% glass fiber + 5% MoS2 at wet condition are studied. The experimental work has performed on pin-on-disc friction and wear test rig and analyzed with the help of Design Expert software. The results of experiments are presented in tables and graphs which shows that the addition of carbon, bronze, glass filler to the pure PTFE decreases wear rate significantly and there is slight increase in coefficient of friction. The highest wear resistance was found for 15% glass fiber + 5% MoS2 filled PTFE followed by 35% carbon, 25% carbon, 15% glass fiber, 40% bronze and pure PTFE. Through this study, we can suggests the best suitable self lubricating material for sugarcane milling roller journal bearings to enhance the wear life. Scanning Electron Microscopy (SEM) was utilized to examine composite microstructures and study modes of failure.

Keyword: Design of Experiment, Scanning Electron Microscopy (SEM), Polytetrafluroethylene (PTFE)

I. INTRODUCTION

Tribology is the science of rubbing surfaces in relative motion. It is the study of the friction, wear and lubrication of engineering surfaces with a view of understanding surface interactions in detail and then prescribing improvements in given applications. One of the important objectives in tribology is the regulation of the magnitude of frictional force according to whether we require a minimum or a maximum. This objective can be realized only after a fundamental understanding of the frictional process for all conditions like load, sliding velocity, lubrication, surface finish, temperature and material properties [1]. In recent times, there has been a remarkable growth in the large-scale production of polymers and polymer matrix composites. Polymer composites are being more and more used as structural components that are very often subjected to friction and wear loadings under use. In certain situations, the coefficient of friction is of the highest importance, but largely it is the mechanical load-carrying capacity and the wear life of components that determine their acceptability in industrial applications under different operating conditions.Variables in friction and wear testing are load, velocity, contact area, surface finish, sliding distance, environment, material of counter face, type of lubricant used, hardness of counter face and temperature. Usually wear is undesirable, because it makes necessary frequent inspection and replacements of parts and also it will lead to deterioration of accuracy of machine parts. It can induce vibrations, fatigue and consequently failure of the parts. For the particular practical application the kind of wear loading can be different, and therefore the structure of the composite material used for these applications can also be different in order to fulfill the particular requirements.

For over sixty years, our world and the quality of its inhabitant's lives have been improved by a resin known as polytetrafluoroethylene or PTFE. It is discovered in 1938 by a DuPont chemist, Mr.Roy J. Plunkett. Upon examination, DuPont learned that PTFE provided a combination of friction, temperature, chemical, mechanicaland electrical resisting properties. PTFE ($[C_2F_4]n$) is recorded in The Guinness Book of World Records for the lowest coefficient of static and dynamic friction as 0.02 - equivalent to wet ice on wet ice [4].PTFE is a kind of self lubricating material having super low coefficient of friction, outstanding corrosion resistance, chemical inertness and wide service temperature range [5]. PTFE is a frequently used as a solid lubricant both as a filler and matrix. PTFE is currently finding increasing utility in high performance mechanical seals. The wear resistance of PTFE can be significantly improved by addition of suitable filler materials. Besides the type, the shape and size of the materials added also influence the tribological properties. In the past, research in this area has been confined to the PTFE filled with conventional filler materials like glass fibers, graphite, carbon fibers, etc. However, with the growing demand for utilizing PTFE in a variety of applications, significant effort is needed towards developing the novel composite materials by adding one or more non-conventional filler materials possessing the potential of increasing the wear resistance. It is established that PTFE exhibits significantly low coefficient of friction when sliding against steels. The



International Advanced Research Journal in Science. Engineering and Technology

2nd International Conference on Advances in Mechanical Engineering(ICAME-2016)

Amrutvahini College of Engineering, Sangamner



low coefficient of friction results from the ability of its extended chain linear molecules, -(CF₂-CF₂)n-, to form low shear strength films upon its surface and mating counter-faces during sliding [10]. PTFE is extensively used for a wide variety of structural applications as in aerospace, automotive, earth moving, medical, electrical, electronics, computer and chemical industries. On account of its good combination of properties, these are used for producing a number of mechanical components such as gears, cams, wheels, brakes, clutches, bearings, gaskets, seals as well as wires, cables, textile fibers, electronic components, medical implants, surgical instruments etc. [4]. India is the largest sugar producing country in the world & sugar industry in India is the second largest manufacturing industry. Presently Indian sugar industries are operating at different cane crushing capacity ranging from 1000 to 10,000 tonnes per day. In sugar industry juice from sugar cane is extracted in milling section. The sugar mills use number of running components fabricated with ferrous and non-ferrous alloys which requires frequent or continuous lubrication. These mills often suffer from corrosion related problems which in turn results in the need for large maintenance, thereby increasing the production cost.

In this work it is tried to suggest the replacement of the existing hydrostatically lubricated gun metal or brass bearing used for sugar mills by a self lubricating PTFE composite bearings. For this, the investigation of friction and wear behaviour of PTFE composites filled with bronze particles is carried out considering the parameters like loads and sliding velocities of existing bearing of sugar mills. Wear tests are carried out by rubbing the test pin of PTFE composites against AISI SS 304 stainless steel disc surface ($Ra = 0.07 - 0.21 \mu m$) in dry condition using a pin-on-disc Tribometer (TR-20LE) at room temperature. The influence of normal load, sliding speed and percentage of composites is discussed in results and discussion. Some of the observations are supplemented by scanning electron microscopic (SEM) study.

strion of experimental samples of I II E composites.					
	Sample	Matrix	Filler Particles	% Weight	Density g/cm ³
	А	PTFE	Pure PTFE	100	2.14 - 2.20
	В	PTFE	Carbon	25	1.95 - 2.10
	С	PTFE	Bronze	40	3.20 - 3.30
	D	PTFE	Glass fiber	15	2.16 - 2.24
	Е	PTFE	Glass fiber + MoS2	15 + 5	2.21 - 2.25

II. PROPERTIES OF PTFE COMPOSITE MATERIAL Table 1 Material composition of experimental samples of PTFE composites.

III. **EXPERIMENTATION**

Preparation of specimen For the testing of PTFE composite, materials are purchased from Dhawane Polymer industries, Ahmadabad. This material is in the form of cylindrical rod with dimentions 16.5 mm diameter and 105 mm length. The tests pecimens (pins) of 10mm diameter and 30mm length are cut. The disc of materal AISI SS 304 stainless steel plate.

B. Experimental set up

A.

Experimental set up which is available in Dr. VitthalraoVikhe Patil College of Engineering, Viladghat, Dist-Ahmednagar, is as shown in following fig.1. Using pin-on-disc Tribometer (TR-20LE) readings of wear and frictional force are taken.



Fig.1 Photograph of experimental set up (Tribometer TR-20LE).



International Advanced Research Journal in Science, Engineering and Technology 2nd International Conference on Advances in Mechanical Engineering(ICAME-2016)

Amrutvahini College of Engineering, Sangamner

Vol. 3, Special Issue 1, March 2016



C. Material and test conditions3.3.1 Variables in Wear TestingThe variables in Wear Testing are as follows.

a) Normal Load

In sugar cane mill bearing hydrostatic lubrication is used. Hydrostatic oil pressure varies from 775 psi to 900 psi depending on the load on mills. Therefore, considering the masses available with the testing unit TR-20LE, loads to be applied on the test pins through the lever and the pulley arrangement are selected as 16.23 kg, 17.50 kg and 18.76 kg. i.e. the normal loads of 159.16 N, 171.60 N and 184.02 N. are to be taken for the experimentation.

b) Sliding Velocity

Sugar cane milling roller rotates slowly from 4.5 rpm to 6 rpm depending load on it. Therefore sliding velocity of journal of Ø380 mm in hydrostatic bearing is:

 $V_{min} = \pi dN/60 = 0.09 \text{ m/s}.$

 $V_{max} = \pi dN/60 = 0.12 m/s.$

 $V_{avg} = \pi dN/60 = 0.105 \text{ m/s}$

So sliding velocities 0.09 m/s, 0.105 m/s, and 0.12 m/s can be taken for the experimentation. The track diameter of 40 mm and 110 mm on disc surface has taken for the selected sliding velocities.

IV. RESULTS AND DISCUSSION

Total wear loss in micrometer and coefficient of friction of PTFE composite test pins against AISI SS 304 stainless steel disc for sliding velocity of 0.09 m/s, 0.105 m/s and 0.12 m/s and each normal load of 159.16 N, 171.60 N and 184.02 N is shown in fig.

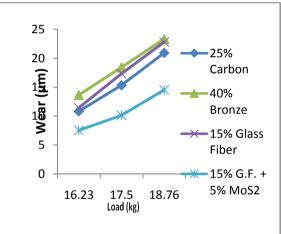


Fig.2 Wear Vs. Load for PTFE composites under wet condition.

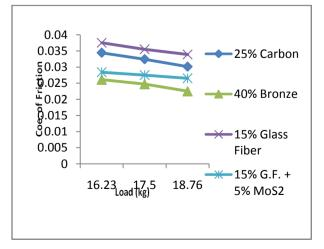


Fig. 3 C.O.F. Vs. Load for PTFE composites under wet condition.




International Advanced Research Journal in Science, Engineering and Technology 2nd International Conference on Advances in Mechanical Engineering(ICAME-2016)


Amrutvahini College of Engineering, Sangamner

Vol. 3, Special Issue 1, March 2016

A. Scanning Electron Microscopy Analysis of Composites

Fig. a) shows the SEM photograph of 15 % Glass fiber + 5 % MoS2 particles filled PTFE composite sample before wear test for wet condition at 159.16 N load and 0.09 m/s sliding velocity. Fig.b) shows the SEM photograph of worn surface of 15 % Glass fiber + 5% MoS2 Particles Filled PTFE Composite sample after wear test for wet condition at 159.16 N load and 0.09 m/s sliding velocity. Rod like shape is the glass fiber and small spot is MoS2. MoS2 reduces the abrasiveness of the PTFE material, therefore it lowers the wear and friction.





se1 28kU Y1-899 18xm 11 25 SE1 (a) (b)

Fig. 4 SEM image of 15% Glass fiber + 5% MoS2 filled PTFE sample before and after wear test

V. CONCLUSION

All types of PTFE composites under experimental investigation register the stability in wear loss with time after the faster initial wear. For the selected range of normal load and sliding velocity, the wear increases with increase in load. At constant load the coefficient of friction is slightly increases with increase in sliding velocity. Wear studies against AISI 304C stainless steel disc counterface under various loads and sliding speeds, material used in this study were ranked as follows for their wear performance. 15% Glass Fiber + 5% MoS2 > 35% Carbon > 25% Carbon > 15% Glass Fiber > 40% Bronze > Pure PTFE. 15% Glass Fiber + 5% MoS2 exhibited best wear performance and can be considered as a good tribo-material between materials used in this study.

VI. ACKNOWLEDGEMENT

The author would like to thank Principal, Dr. G. J. Vikhe-Patil, HOD Prof. A. K. Mishra of Mechanical Engineering Department, AVCOE, Sangamner, for their valuable guidance and Prof. D. S. Bajaj, Prof. V. S. Aher, Prof. P. N. Nagare for skilful assistance with the work.

REFERENCES

- [1]. Alaister Cameron, 'Basic Lubrication Theory', Wiley Eastern Publications Limited, Third Edition, 215-221.
- [2]. HuLin Li, ZhongWei Yin 'Tribologicalbehavior of hybrid PTFE/Kevlar fabric composites with nano-Si3N4 and submicronsizeWS2 fillers', Tribology International 80(2014)172–178.
- [3]. Sandip B. Chaudhari, S.P. Shekhawat 'Wear analysis of Polytetrafluroethylene (PTFE) and its Composites under Wet condition', ISSN 2278-1684,(2013) p-ISSN 2320-334X (IOSR-JMCE).
- [4]. http://www.dupont.com/teflon/newsroom/history.html,12/01/2012
- [5]. Xian-Hua Cheng, Yu-Jun Xue, Chao-Ying Xie, 2003, 'Tribological investigation of PTFE composite filled with lead and rare earths-modified glass fiber', Materials Letters 57 (2003) 2553–2557.
- [6]. B.C. Majumdar, 'Introduction to Tribology of bearings', Wheeler Publishing, First Edition, 282-283.
- [7]. M. Conte, A.Igartua., 'Study of PTFE composites tribologicalbehavior', Wear 296 (2012) 568-574.
- [8]. Donald R. Askeland, Pradeep P. Phule, 2003, 'The Science and Engineering of Materials', Fourth Edition, Thomsons Book/Cole Publication.
- [9]. G. J. Vikhe, Y.R. Kharde, D. S. Bajaj, 'An Investigation of Tribological Bahavior of PTFE + Glass Fiber Against Variable Surface Roughness of Counter Surface', Indian Journal of Tribology, vol. 3 No.2 july-december, 2008
- [10]. G.Y. Xieet. Al., 'Tribologicalbehavior of PEEK/PTFE composites reinforced with potassium titanate whiskers', Wear 268 (2010) 424-430.
- [11]. B. Suresha, G. Chandramohan, J. N. Prakash, V. Balusamy and K. Sankara narayana samy, 2006, 'The Role of Fillers on Friction and Slide Wear Characteristics in Glass-Epoxy Composite Systems.' Journal of Minerals & Materials Characterization & Engineering, Vol. 5, No.1, 87-101.

